Find the food chain

Activity guide:

Equipment required:

- · Printed photo cards
- Printed arrows

Before the lesson:


1. Print the species photos included for the food chains and a set of arrows. They are labelled S FC 1.

30 - 45

In the classroom:

- 1. Either split the class into groups of four, or do the activity as a whole class, with four pupils holding the photos and the whole class deciding where they should stand.
- 2. Place the three arrows on the floor with gaps in-between. Give out the four photos from that food chain, get the pupils to put them into the right order.
- 3. There are six different food chains included based on UK marine species.

S_FC_1 of 6











S_FC_2 of 6 S_FC_1










S_FC_3 of 6 S_FC_1











S_FC_4 of 6 S_FC_1











S_FC_5 of 6 S_FC_1









S_FC_6 of 6 S_FC_1

